RSI Series

DC Ammeter Shunts / Busbar Shunts 300 Amp - 1,200 Amp



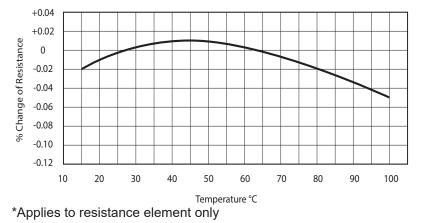




- 300 Amp to 1,200 Amp
- 0.25% Tolerance
- 0.042 mOhm to 0.333 mOhm
- Non-inductive Metal Element

SPECIFICATIONS								
Rated Output	50mV, 100mV, Custom							
Voltage Tolerance	±0.25% Standard							
Operating Temp.	+30°C to +70°C							
Storage Temp.	-55°C to 80°C							
Materials	Flame Resistant all metal construction Resistance Element: Manganin Terminal Block RSI: Brass							

Manganin Temperature Coefficient of Resistance ±15 PPM/C



Operating Current Derating: For continuous operation, it is recommended that shunts are not run at more than two thirds (2/3) the rated current under normal conditions per IEEE standards for DC instrument shunts. At ambient temperatures above 40°C, the current must be further derated to prevent damage.

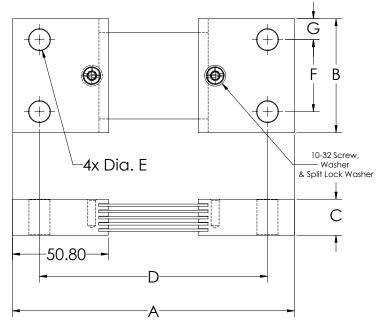
Ordering Information

Part Description: Part Type - Voltage Output (mV) Example: **RSI - 300 - 50**

RSI Series

DC Ammeter Shunts / Busbar Shunts 300 Amp - 1,200 Amp





*Dimension tolerances: ±0.381mm for hole diameters. All other dimensions have a ±0.762mm tolerance

50mV Output										
Rated Current - Out (mV)	Rated Current (A)	Operating Current (A)	Resistance (mΩ)	Dimensions (mm)						
				Α	В	С	D	E	F	G
RSI-300-50	300	200	0.167	149.23	44.45	12.7	120.65	11.12	25.4	9.53
RSI-400-50	400	266.67	0.125	149.23	50.8	19.05	120.65	11.12	31.75	9.53
RSI-500-50	500	333.33	0.10	149.23	50.8	19.05	120.65	11.12	31.75	9.53
RSI-600-50	600	400	0.083	149.23	50.8	19.05	120.65	11.12	31.75	9.53
RSI-750-50	750	500	0.067	149.23	57.15	19.05	120.65	11.12	38.1	9.53
RSI-800-50	800	533.33	0.0625	149.23	60.33	19.05	120.65	11.12	38.1	11.12
RSI-1000-50	1000	666.67	0.05	149.23	63.5	25.4	120.65	11.12	38.1	12.7
RSI-1200-50	1200	800	0.042	149.23	73.03	25.4	120.65	11.12	38.1	17.46

100mV Output										
Rated Current - Out (mV)	Rated Current (A)	Operating Current (A)	Resistance (mΩ)	Dimensions (mm)						
				Α	В	С	D	Е	F	G
RSI-300-100	300	200	0.333	196.85	44.45	12.7	168.28	11.12	25.4	9.53
RSI-400-100	400	266.67	0.25	196.85	50.8	19.05	168.28	11.12	31.75	9.53
RSI-500-100	500	333.33	0.20	196.85	50.8	19.05	168.28	11.12	31.75	9.53
RSI-600-100	600	400	0.167	196.85	50.8	19.05	168.28	11.12	31.75	9.53
RSI-750-100	750	500	0.133	196.85	57.15	19.05	168.28	11.12	38.1	9.53
RSI-800-100	800	533.33	0.125	196.85	60.33	19.05	168.28	11.12	38.1	11.12
RSI-1000-100	1000	666.67	0.10	196.85	63.5	25.4	168.28	11.12	38.1	12.7
RSI-1200-100	1200	800	0.083	196.85	73.03	25.4	168.28	11.12	38.1	17.46

Riedon Inc. © Riedon, Inc. 300 Cypress Avenue Alhambra CA 91801 ☎ (626) 284-9901 www.riedon.com sales@riedon.com ■ (626) 284-1704 Revised: 202005_006



TECHNICAL NOTES

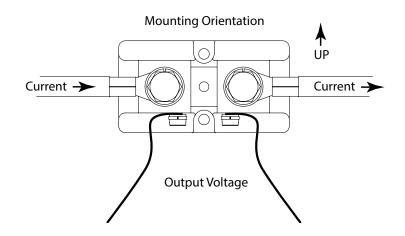
Mounting: Shunts should be mounted with manganin resistive blades in a vertical position in order to promote the free convectional flow of air. If vertical mounting is not practical, forced air cooling or adding heat sinks to the blocks can reduce the operating temperature. The manganin blades must never exceed +145°C, otherwise permanent resistance change may occur.

When current of 100A or greater is passing through the shunt, the major portion of heat generated is dissipated by conduction through the shunt terminal blocks into the connecting buss bar or cable. Therefore it is necessary to insure that good contact is made between the shunt terminal blocks and the conductor terminals and that the conductors have adequate cross section to keep the temperature of the shunt from exceeding 145°C ($125^{\circ}C$ recommended).

If the shunt is mounted in an enclosure, care must be taken to ensure adequate cooling. If the power density is greater than 1/4 watt per square inch of the enclosure surface for all enclosed devices, additional cooling must be supplied in the form of air vents or fans.

Shunts also must be installed in a way that protects them from thermal expansion forces produced from buss bar or short-circuit forces. Flexible wiring may be required in high pulse current, high vibration, or high temperature applications.

Where possible, all shunts should be mounted on the ground side of the circuit. For circuits above 750VDC, RS shunts **must** be mounted on the ground side due to the dielectric strength of the shunt base.



Operating Current Derating: For continuous operation, it is recommended that shunts are not run at more than two thirds (2/3) the rated current under normal conditions per IEEE standards for DC instrument shunts. At ambient temperatures above 40°C, the current must be further derated to prevent damage.

Pulse Operation: Shunts that do not need continuous operation and are only exposed to intermittent pulses can be operated at levels above their rated current for short periods of times. Pulses are limited to the maximum temperature of the blades not exceeding 145°C (125°C recommended). Many variables such as ambient temperature, cross section of the current carrying conductors, and pulse duration make calculating exact values difficult. Shunt size will need to be validated by customer for pulse current and duty cycle on a case by case basis.